



Summary



- TomCo Energy plc ("TomCo") has long track record of investment in energy sector and has operated in Utah for >10 years
- Greenfield Oil Sand Remediation Plant ("Greenfield" or the "Plant") addresses a historic environmental issue
- Greenfield demonstrates robust economics, generating revenues from 6 sources:
 - Asphalt/Heavy Oil[†]
 - Middle Distillate Oil
 - 3 Industrial Sand grades
 - Construction Sand

- Robust Economics NPV_(10%) \$777mm & IRR 157%:
 - Unlevered
 - Forward Curve (Jan 8, 2022)
 - No terminal value estimated at end of forecast period
 - Plant decommissioning not assumed to be offset by salvage
- Environmental remediation will also generate a commercial return:
 - Positive ESG impact
 - Located in Utah delivers to state infrastructure projects
 - Generates Utah jobs
 - Buoys the State economy
 - Leverages existing infrastructure, making for quick monetisation

Sections



Section	<u>Page</u>
Summary	2
TomCo Energy plc	4
Greenfield Oil Sand Remediation Plant	7
Greenfield Cash Flow & Scenario Analysis	13
Advisors & Contact Details	19
Disclaimer [†]	20

† - The Reader's attention to drawn to the Disclaimer, which forms an integral part of this document and is to be read in conjunction with the remainder of the content contained herein



TomCo Energy plc ("TomCo")

<u>Title</u>	Page Page
Company Highlights	5
Board & Management Team	6



Company Highlights



Utilising Innovative Technologies to Unlock Value

- Focussed on utilising innovative technologies to unlock value from unconventional hydrocarbon resources:
 - Oil Sand Remediation: entered a joint venture in 2020 with Valkor to utilise
 3rd party Oil Sand Technology

Delivering Value in a Challenging Oil Market

- Product from Oil Sands is a retail IMO2020 grade Heavy Oil
- JV Operations from Oil Sands test plant expected to be cashflow positive, even in a low WTI environment

Greenfield Project Structure Aligned With Investors

- TomCo has operational control over the project (100 % working interest)
- Project restructured to align stakeholder interests with investors
- Project development underway

Listed on AIM

Strong trading support from retail investors





Experienced Board & Management Team





John Potter: CEO & Executive Director

- Accomplished Chief Executive and project manager with many years' experience working within the energy sector
- · Wide range of skills, knowledge and industry connections
- Proficient in identifying, understanding and managing project and applying optimal mitigation strategies



Malcolm Groat: Chairman Non-Executive Director

- Extensive corporate experience including roles as Chairman, Non- Executive Director, Chair of Audit, CEO, COO and CFO for a number of companies
- Advisor on compliance and governance, strategy and operational improvement, and managing the risks of rapid change



Louis Castro: Non-Executive Director

- Highly experienced and well qualified Director and Chartered Accountant with some thirty years spent in industry and in financial services. Has extensive finance experience, acting as CFO for publicly listed Eland Oil & Gas plc, managing risks associated with operating in hostile jurisdictions, managing a budget of over \$150m
- Provides expert change management insight, including the development of risk identification and mitigation strategies



Zac Phillips: Non-Executive Director

- Over 25 years' experience in oil & gas and finance, working for companies such as BP, Chevron, DB Petroleum, Merrill Lynch and ING Barings, where I undertook finance or finance related roles.
- Previously CFO for Dubai World's oil & gas business (DB Petroleum), with responsibility for risk management, valuation and authoring
 of investment proposals. During this time, I valued more than 152 transactions with a combined transaction value of in excess of
 \$63bn.

Degree in Chemical Engineering from Wales and a PhD in Chemical Engineering from Bath University.



Greenfield Oil San Remediation Plant "Greenfield"

<u>Title</u>	<u>Page</u>
Outline	8
Location	9
Process	10
Development Milestones	11
Project Delivery Team	12



Outline



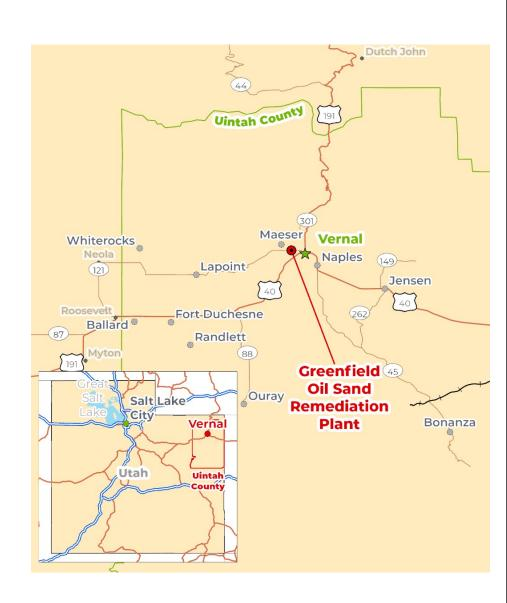
- Plant to be located in Vernal Utah
- Commercially viable oil sand remediation project
 - A commercial solution to reduce environmental impact
- Friable sand and aggregate charged to the Greenfield plant
 - Sand processed to maximise surface area exposed to solvent
 - De-oiled
 - Graded and sold
 - Solvent recovered from oil
 - Oil topped to a middle distillate and a heavy fraction

- Solvent composition optimised for Rimrock sandstone formation
 - 3:1 v/v solvent ratio
 - Closed loop, no solvent loss
 - Volatile organic compounds ("VOCs") recovered from sands prior to drying
- Greenfield benefits from 6 revenue streams:
 - Fracking & Well Sand
 - Silica
 - Industrial Sand
 - Building Sand
 - Asphalt/Heavy Oil†
 - Middle Distillate Oil (MDO)

Location

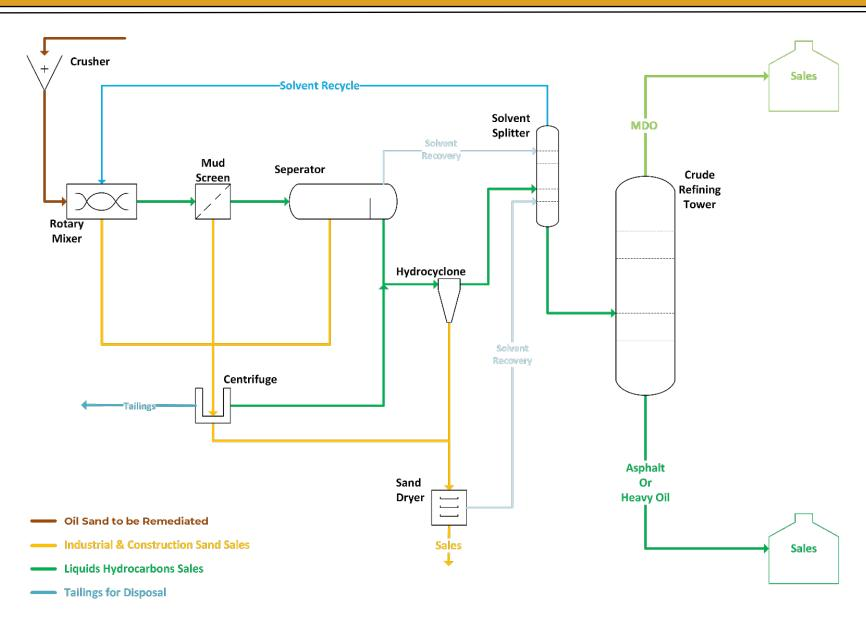


- ➤ The Greenfield oil sand remediation plant is located to the Northwest of Vernal Utah
- Site in receipt of a full mining permit
- Utilities infrastructure in place
- Minable resources with an average strip ratio of 2:1
- Significant reserves and economic returns confirmed by CPR
 - CPR published 1Q 2022
- Further 55m barrels of oil in place available for in-situ recovery; CPR pending finalisation of development assessment



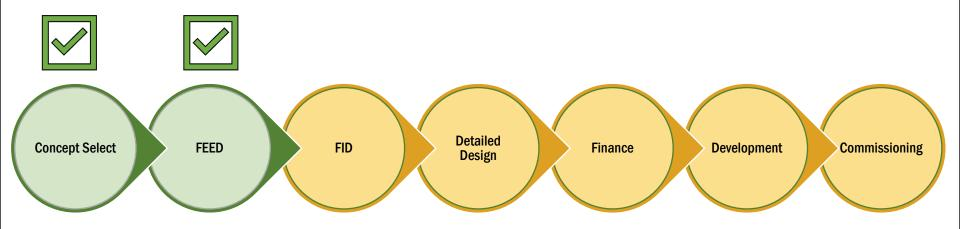
Process





Development Milestones





- Review design
- Assess cost and risk profile
- Resolve economic performance
- Target Completion: February 2022

- Operational optimisation
- Detailed design
- Supplier identification
- Target Completion: May 2022
- Secure blended funding, optimising capital structure
- Negotiate terms for financing
- TargetCompletion:April 2022

- Order long-lead items
- Prepare plant location
- Construct plant
- TargetCompletion:July 2023

- Assess performance and train staff
- Commission plant and staff
- Target Completion: August 2023

Project Delivery Team



- Team comprised of 4 members
 - TomCo Energy plc
 - Valkor LLC
 - Kahuna Ventures LLC
 - MI Swaco
- Each member brings differing experience and skillset
- TomCo Energy plc:
 - Project lead and delivery manager
 - Key skills:
 - Finance
 - Engineering
 - Operational management

Valkor:

- Design, build & transfer
- Key skills
 - Engineering
 - Procurement
 - Construction
 - Training
 - Commissioning management and handover
 - Specialist support:
 - Kahuna Ventures LLC:
 - Engineering & Consulting Support
 - MI Swaco
 - Materials handling
 - Liquid/liquid extraction



Greenfield Cash Flow & Scenario Analysis

<u>Title</u>	<u>Page</u>
Key Metrics	14
Output Prices: Liquids Hydrocarbons	15
Output Prices: Sand	16
Base Case Net Cumulative Cash Flow (2021 – 2035 – Unlevered)	17
Scenario Analysis Results	18



Key Metrics



- Greenfield developed to target the remediation of the Utah oil sands
- Economics NPV_(10%) \$777mm, IRR 157%
 - 25 year model
 - No terminal value estimated at end of forecast period
 - Plant decommissioning not assumed to be offset by salvage
 - Economic limit not reached over time horizon
- Production of 6 revenue streams in across 4 areas:
 - Industrial Sand
 - Fracking & Well Sand
 - Silica
 - Construction Sand
 - Heavy Hydrocarbon fraction
 - Asphalt or Heavy oil, depending on operating mode
 - Middle Distillate Oil

- Differentiated revenue streams provide commodity price resilience
 - Liquids Hydrocarbons: Stronger outlook, but economics based of Forward Curve January 8, 2022, declining to \$43/bbl long term
 - Sand: Differentiated sand products:

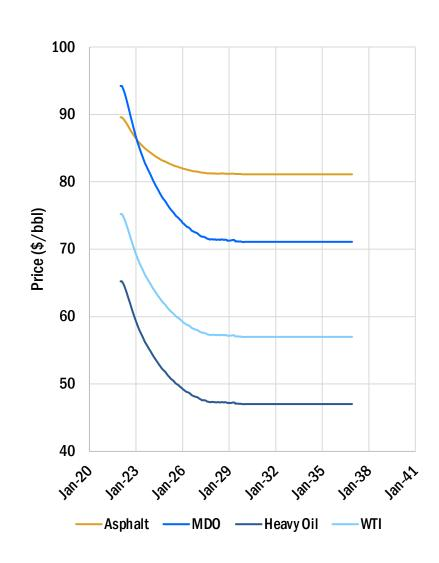
Fracking & Well \$73 Te⁻¹
 Silica \$181 Te⁻¹
 Industrial \$35.50 Te⁻¹
 Construction \$9.10 Te⁻¹

- > Fiscal terms:
 - Federal Taxes: 21%
 - State Taxes: 4.95%
 - Severance assumed to be treated as an oil & gas project

Output Prices: Liquid Hydrocarbons



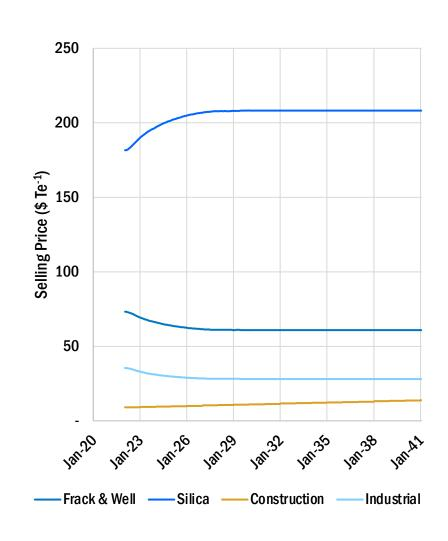
- Two heavy products produced, depending on operating configuration
 - Asphalt:
 - Inline reconfiguration of plant
 - <10° API priced at a premium to WTI</p>
 - Current \$105/bbl
 - Heavy Oil:
 - Deemed "sweet" (<1% wt Sulphur)
 - 11° API priced at a discount to WTI
 - ► Up to 35¢ °API⁻¹ bbl⁻¹
- General pricing environment assumed to be as per the WTI forward curve (Updated: Jan 8, 2022)
- Asphalt and MDO both priced according to the quality
- Revenues received gross, transport costs charged separately according to destination



Output Prices: Sand



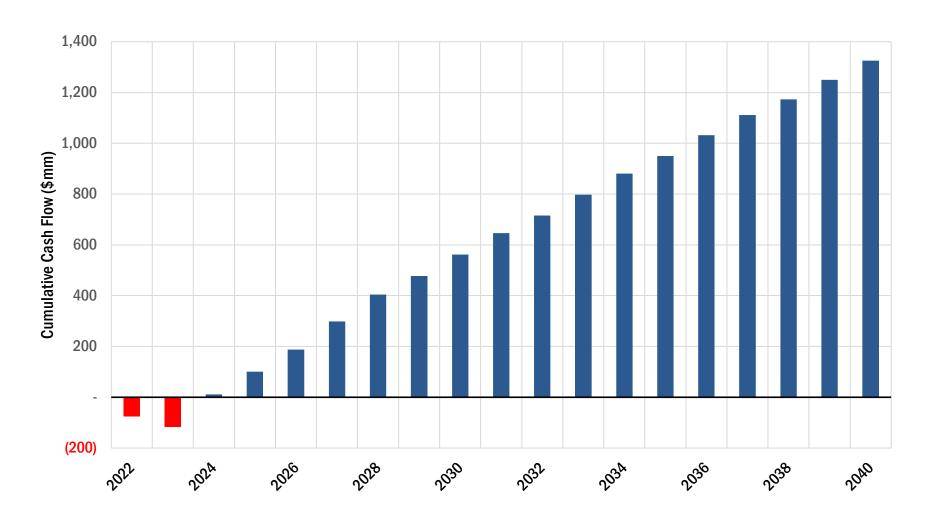
- Sand priced according to end segment:
- Industrial Sand:
 - Predominantly driven by Frack & Well segment demand
 - ~10 70% of total Industrial Sand demand
 - Demand driven by oil price
 - Price driven by oil price Held flat over term
- Construction Sand:
 - Utah price ~87% of US national prices
- Frack sand accounts for 58% of Industrial Sand volumes
- Greenfield Industrial Sand sales 80% initially, then Frack Sand deemed to decline by 5%



Base Case Net Cumulative Cash Flow



(2021 – 2035 – Unlevered)



Scenario Analysis Results



Parameter	Units	Base Case Scenario	P90	P50	P10
Technically Recoverable	mm bbl	42.2	37.1	44.4	51.6
Contingent Resources	mm bbl	40.1	35.2	41.7	48.7
Oil Reserves	mm bbl	40.1	35.3	41.7	45.6
Sand Reserves	mm Te	56.5	50.0	58.9	63.7
Pre-Tax NPV _(10%) †	\$mm	776.8	478.2	701.9	936.6
Post-Tax NPV _(10%) †	\$mm	563.4	342.4	508.1	681.4
IRR†	%	157%	104%	142%	180%
Risk Capital††	\$mm	174.9	175.6	177.9	182.2
Breakeven	Date	Nov 24	Aug 25	Dec 24	Sep 24



Advisors & Contact Details

TomCo Energy plc

48 Dover Street London W1S 4FF

T: +44 (0) 203 823 3635 E: <u>info@tomcoenergy.com</u> W: <u>www.tomcoenergy.com</u>

IFC Advisory – Investor Relations Birchin Court, 20 Birchin Lane London EC3V 9DU

T: +44 (0) 203 934 6630

E: tomco@investor-focus.co.uk

NOMINATED ADVISER

Strand Hanson Limited

BROKER

Novum Securities Limited

AUDITORS

BDO LLP

REGISTRARS

Computershare Investor Services plc

Disclaimer



The content of information contained in these slides and any accompanying verbal presentation (together, the "Presentation") has not been approved by an authorised person within the meaning of the Financial Services and Markets Act 2000 ("FSMA"). Reliance upon this Presentation for the purpose of engaging in any investment activity may expose an individual to a significant risk of losing all of the property or other assets invested. If any person is in any doubt as to the contents of this Presentation, they should seek independent advice from a person who is authorised for the purposes of FSMA and who specialises in advising in investments of this kind. This Presentation is being supplied to you solely for your information. This Presentation has been prepared by, and is the sole responsibility of, the directors of TomCo Energy plc (the "Company"). Those directors have taken all reasonable care to ensure that the facts stated herein are true to the best of their knowledge, information and belief.

This Presentation does not constitute, or form part of, any offer or invitation to sell or issue, or any solicitation of any offer to purchase or subscribe for, any shares in the Company nor shall it or any part of it, or the fact of its distribution, form the basis of, or be relied upon in connection with, or act as any inducement to enter into any contract therefore.

No reliance may be placed for any purpose whatsoever on the information contained in this Presentation or on its completeness, accuracy or fairness thereof, nor is any responsibility accepted for any errors, misstatements in, or omission from, this Presentation or any direct or consequential loss however arising from any use of, or reliance on, this Presentation or otherwise in connection with it.

Some or all of the information contained in the Presentation (and any other information which may be provided) or any of the terms or other facts relating to the proposed Placing may be inside information relating to the securities of the Company within the meaning of the Criminal Justice Act 1993 and the Market Abuse Regulations (EU/596/2014) ("MAR"). Recipients of this information shall not disclose any of this information to another person or use this information or any other information to deal, or to encourage another person to deal in the securities of the Company. Recipients of this information shall ensure that they comply or any person to whom they disclose any of this information complies with this paragraph and also with MAR and the FSMA in relation to market abuse. The term "deal" is to be construed in accordance with the Criminal Justice Act 1993 and the Market Abuse Regulation.

By accepting this Presentation you confirm, represent and warrant that you have consented to receive inside information (as defined above) and you agree not to deal in any securities of the Company until such time as such inside information has been made public and until such time that the Placing has been publicly announced by the Company.

This Presentation may not be reproduced or redistributed, in whole or in part, to any other person, or published, in whole or in part, for any purpose without the prior consent of the Company. The contents of this Presentation are confidential and are subject to updating, completion, revision, further verification and amendment without notice.

The Presentation is being distributed on request only to, and is directed at, authorised persons or exempt persons within the meaning of FSMA or any order made thereunder or to those persons falling within the following articles of the Financial Services and Markets Act 2000 (Financial Promotion) Order 2005 (as amended) (the "Financial Promotion Order"): Investment Professionals (as defined in Article 19(5)) and High Net Worth Companies (as defined in Article 49(2)). Persons who do not fall within any of these definitions should not rely on this Presentation nor take any action upon it but should return it immediately to the Company.

This Presentation is exempt from the general restriction in section 21 of FSMA relating to the communication of invitations or inducements to engage in investment activity on the grounds

that it is made only to certain categories of persons. Neither this Presentation nor any copy of it should be distributed, directly or indirectly, by any means (including electronic transmission) to any persons with addresses in the United States of America (or any of its territories or possessions) (together, the "US"), Canada, Japan, Australia, the Republic of South Africa, or the Republic of Ireland, or to any corporation, partnership or other entity created or organised under the laws thereof, or in any other country outside the United Kingdom where such distribution may lead to a breach of any legal or regulatory requirement. The recipients should inform themselves about and observe any such requirements or relationship.

The Company's ordinary shares have not been, and are not expected to be, registered under the United States Securities Act 1933, as amended, (the "US Securities Act") or under the securities laws of any other jurisdiction, and are not being offered or sold, directly or indirectly, within or into the US, Canada, Japan, Australia, the Republic of South Africa or the Republic of Ireland or to, or for the account or benefit of, any US persons or any national, citizen or resident of the US, Canada, Japan, Australia, the Republic of South Africa or the Republic of Ireland, unless such offer or sale would qualify for an exemption from registration under the US Securities Act and/or any other applicable securities laws.

This Presentation or documents referred to in it contain forward-looking statements. These statements relate to the future prospects developments and business strategies of the Company and its subsidiaries (the "Group"). Forward-looking statements are identified by the use of such terms as "believe", "could", "envisage", "estimate", "potential", "intend", "may", "plan", "will" or the negative of those, variations or comparable expressions, including references to assumptions. The forward-looking statements contained in this Presentation are based on current expectations and are subject to risks and uncertainties that could cause actual results to differ materially from those expressed or implied by those statements. If one or more of these risks or uncertainties materialises, or if underlying assumptions prove incorrect, the Group's actual results may vary materially from those expected, estimated or projected. Given these risks and uncertainties, potential investors should not place any reliance on forward-looking statements. These forward-looking statements speak only as at the date of this Presentation.

No undertaking, representation, warranty or other assurance, expressed or implied, is made or given by or on behalf of the Company, Strand Hanson Ltd "Strand") or any of their respective directors, officers, partners, employees or advisers or any other person as to the accuracy or the completeness of the information or opinions contained herein and to the extent permitted by law no responsibility or liability is accepted by any of them for any succh information or opinions. Notwithstanding the aforesaid, nothing in this paragraph shall exclude liability for any representation or warranty made fraudulently.

Strand, who are regulated in the United Kingdom by the Financial Conduct Authority, act only for the Company in relation to the Placing and are not acting for or advising any other person or treating any other person as its customer in relation thereto and will not be responsible for providing the protections afforded to their customers or for advising any other person in relation to the matters contained herein or on any matters concerning the Placing. No representation or warranty, express or implied, is made by Strand as to the contents of this Presentation and, without limiting the statutory rights of any person to whom this Presentation is issued, no liability whatsoever is accepted by Strand for the accuracy of any information or opinions contained in this Presentation or for the omission of any material information for which the directors of the Company are solely responsible.

